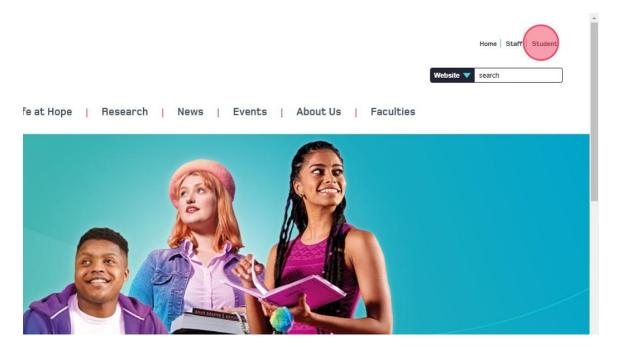
How to find and use the library FAQs

1. The library FAQs are available here: https://hope-uk.libanswers.com/.

A link is also available in the "Referencing help and other guides" section of the of the library webpages. You can get there by clicking "Student" at the top of the university homepage: https://www.hope.ac.uk/



2. Scroll down and click "Libraries"



МуНоре





Libraries

IT Services



Hope Park Sports



Graduation

Click "Referencing help and other guides"












Disability support

4. Click the "Library FAQs" tab



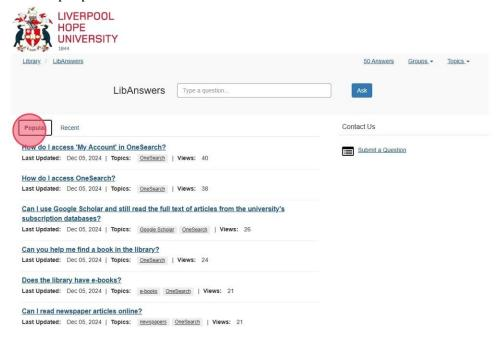
5. Click on "Frequently Asked Questions"

Referencing help and other guides

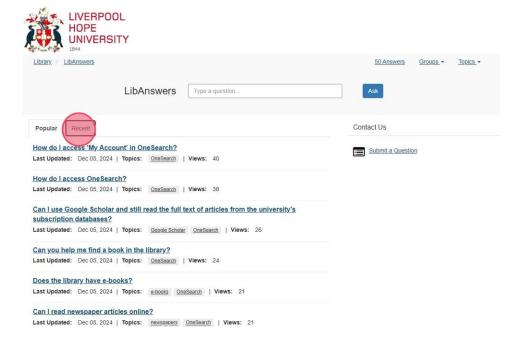


If you have a question about our library services or facilities then check our Frequently Asked Questions. If you can't find an answer there, then you can submit a question for one of our team to answer.

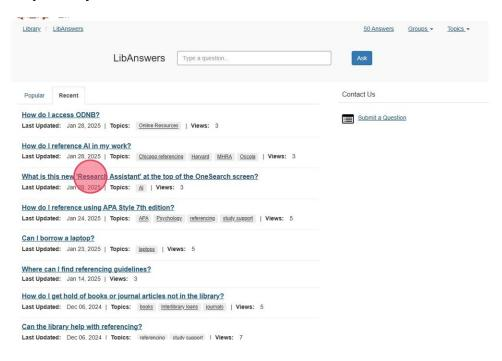
6. This takes you to the library FAQs. The "Popular" tab is shown first. These are the questions that most people have viewed



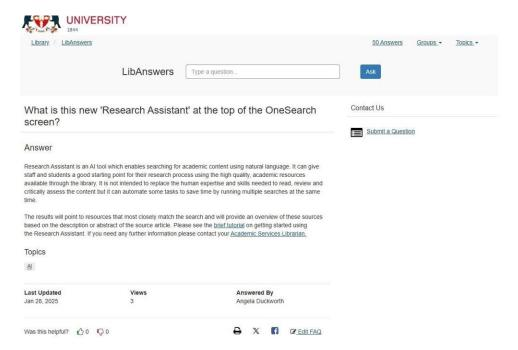
7. If you would like to see the most recent questions, you can click the "Recent" tab



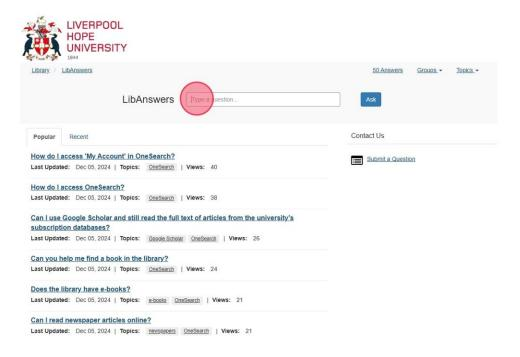
8. If you see a question you would like to know the answer to, click on it



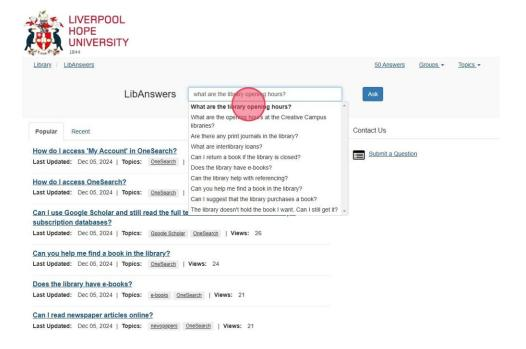
9. This will take you to the answer



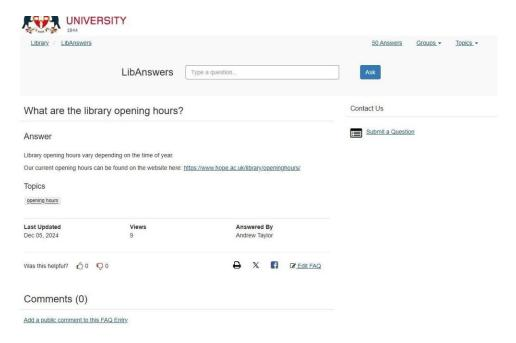
10. To search the FAQs, click into the search box at the top of the screen and type your question



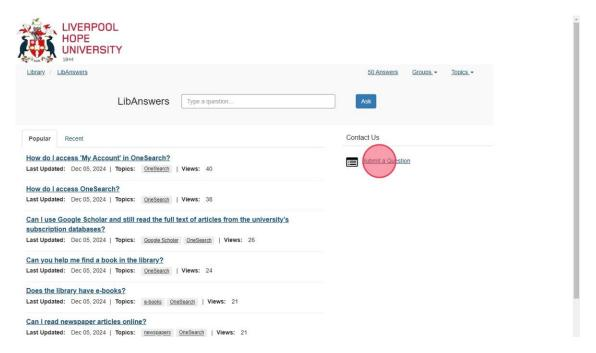
11. If the question has already been answered, it will appear from the drop-down. Click on it to be taken to the answer



12. Here, you can read the answer to your question



13. If the question has not been answered previously, you can submit a new question by clicking on "Submit a Question"



14. Enter your question and email address and click "Submit Your Question". A member of library staff will email you a response

